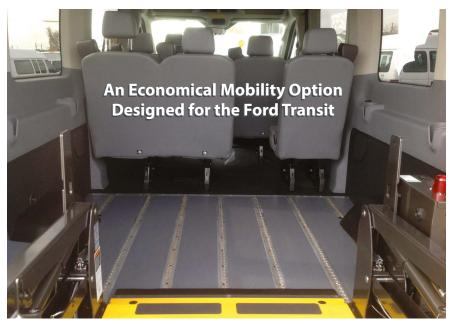



# FORD TRANSIT SHORT FLOOR AMBULETTE & PARATRANSIT



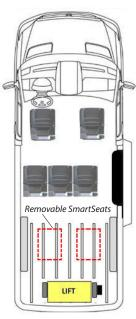




#### 350 Short Floor



#### 150 Short Floor



Rear access wheelchair lifts are available with 800 lb and 1,000 lb weight capacities. Additional SmartSeats with a removable base can be added to the rear section when not in use for wheelchair passengers.

#### **Standard Upfit Features**

- Wheelchair positions and rear lift behind OEM seating
- Ideal for any business that moves people in wheelchairs
- · Rear mounted heavy-duty wheelchair lift
- Available with standard V6, EcoBoost V6 and Diesel engines
- Passenger compartment heat and air conditioning
- Altro non-skid commercial flooring on SmartFloor section
- · Retractable wheelchair tie-downs
- Stanchion pole at side door "B" pillar for safer entry and exit of ambulatory passengers
- First aid kit & 5 lb fire extinguisher
- · Meets all FMVSS compliance requirements

## 150 and 350 Seating Capacity

**Transit 150:** 5 passengers plus wheelchair area

**Transit 350:** 8 passengers plus wheelchair area

Original seating and flooring in the mid-section is kept intact, reducing upfit costs.



### Ideas made to move

Driverge Vehicle Innovations
Ph. 844-629-5238 • Driverge.com